

PROPOSED FY 19 CAPITAL IMPROVEMENT PLAN

JULY 1, 2018-JUNE 30, 2023 OVERVIEW FY 2019

PRESENTERS:

BRIAN CASON – CAPITAL PROJECTS MANAGER
STEVE DAVIDEK – IT MANAGER

Total Proposed FY19 CIP \$24,237,527

CIP Planning Process



Team Effort

- Multiple Conversations and Dialogue
- Pride and Commitment
- Efficient and Effective
- Fiscally Responsible
- Proactive
- Good Stewards of the Community
- Thank You!





"An integrated connectivity with a maintained road network which includes bike and pedestrian pathways"







ncludes











City of Sparks Vision:

- "A livable, sustainable and healthy community"
- "An integrated connectivity with a maintained road network which includes bike and pedestrian pathways"
- "A regional system of parks, natural areas and open space"
- "Victorian Square functions as a vibrant downtown with living, shopping, restaurants and commercial"

Goal (Community Facilities and Services):

 Maintain or, as necessary, upgrade the condition of City-owned facilities and infrastructure while maximizing their utilization

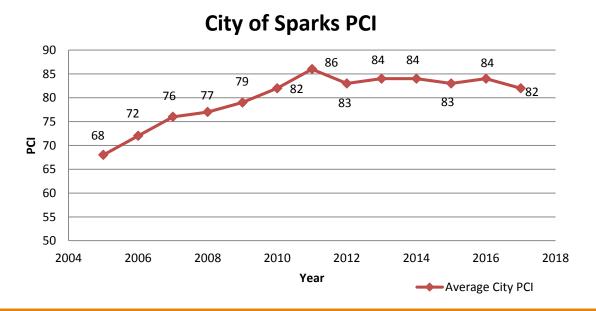
Transportation Projects (Fund 1401)

Funding Sources: Fuel Tax and Franchise Fees Total Cost of Transportation Projects in FY19: \$4,783,415



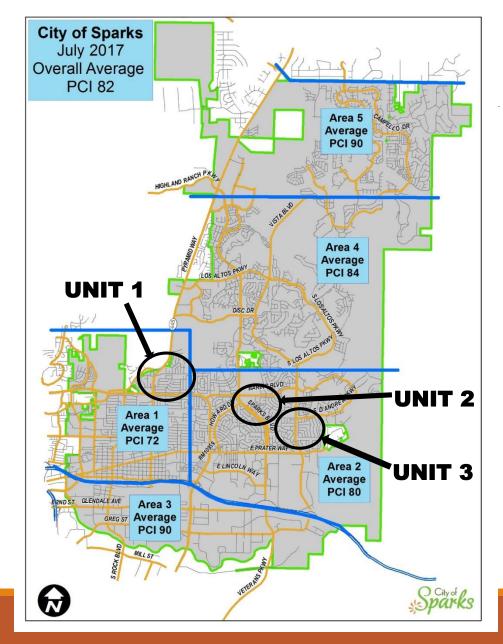
City Wide Pavement Condition Index (PCI)

- Average PCI Rating (Updated Every July) 0 to 100 Range
 - 1/3 of City roads are inspected every year by a third party consultant
- 0 to 50 Rehabilitation (Reconstruct the roadway Section)
- 51 to 69 Corrective Maintenance (Crack seal, <25% Patching, Mill, & Overlay)
- 70 to 100 Preventative Maintenance (Slurry Seal and Minor Patching)



Rehabilitation Projects (PCI 0-50)

Total Cost - \$2,950,000

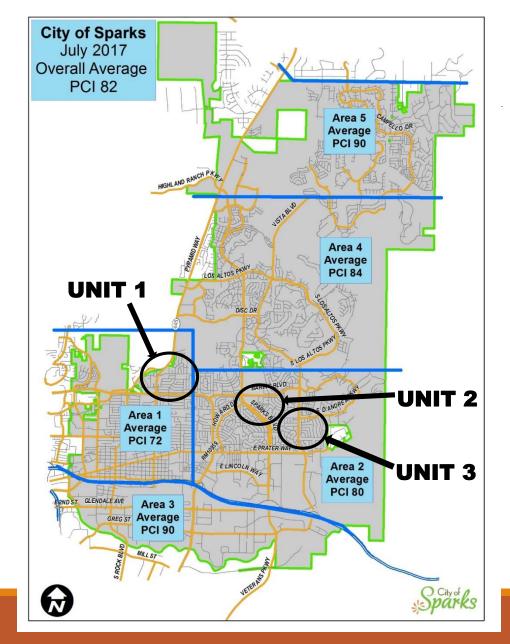






Rehabilitation Projects (PCI 0-50)

Total Cost - \$2,950,000

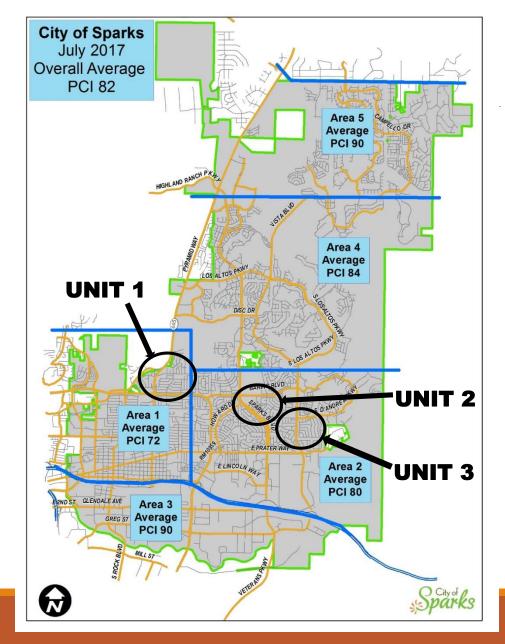






Rehabilitation Projects (PCI 0-50)

Total Cost - \$2,950,000



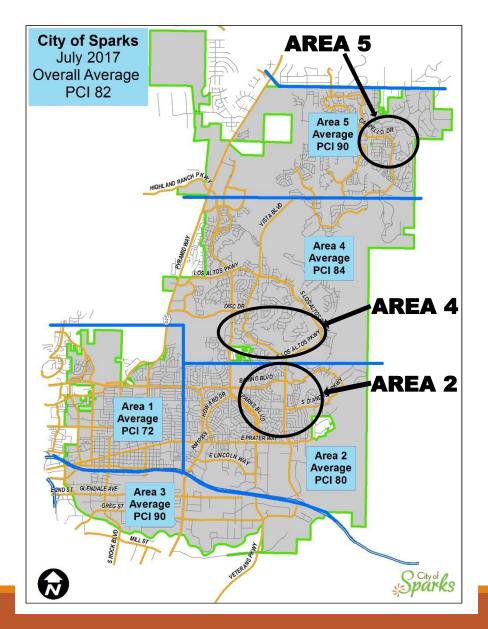


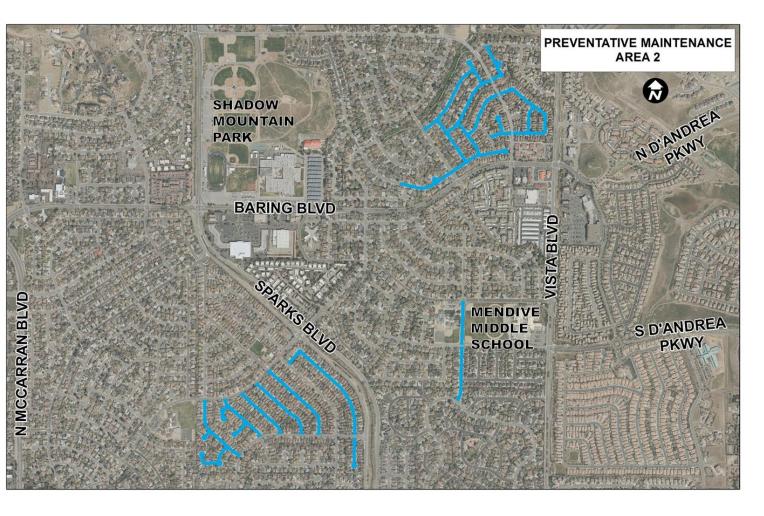


Preventative Maintenance Projects (PCI 70-100)

Total Cost - \$425,000



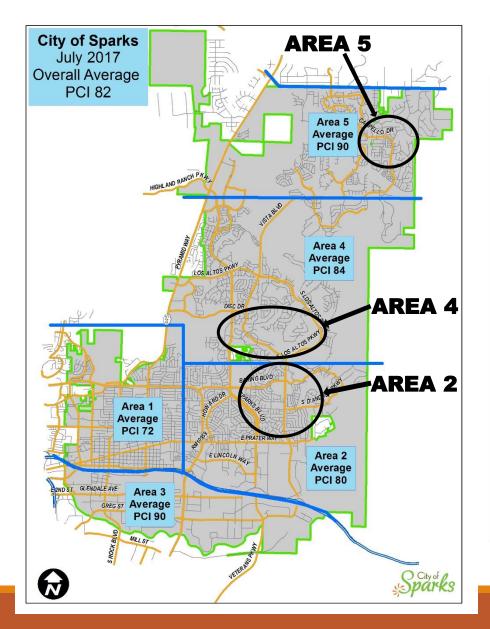




Preventative Maintenance Projects (PCI 70-100)

Total Cost - \$425,000



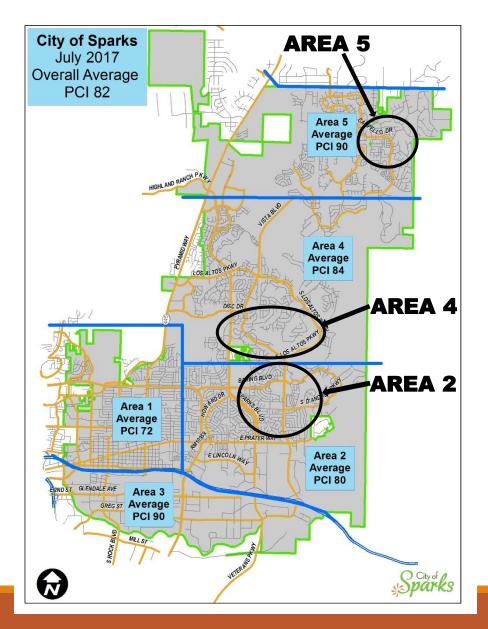


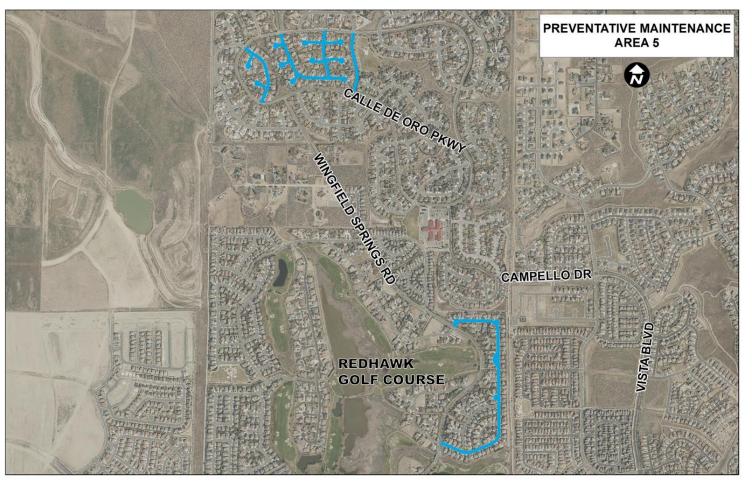


Preventative Maintenance Projects (PCI 70-100)

Total Cost - \$425,000







Capital Projects

(Fund 1404)

Funding Source: 2.5 Percent General Fund Transfer



Projects/Capital Expenditures:

Facilities:

- HVAC Replacement at Recreation Gym \$400,000
- Police Department Mobile Shelving Project \$180,000
- Maintenance Yard Bldg. Exterior Painting Project \$155,000
- City Hall Exterior Painting \$150,000
- Recreation Gym Restroom ADA Upgrade \$115,000
- City Hall Legislative Building Dais Bullet Resistant Upgrades \$100,000
- Police Department Liebert HVAC Unit in Server Room \$90,000
- Fire Station #1 2nd Floor Remodel to Add Office Space \$85,000
- City Hall Carpet Replacement IT/Finance Wing \$80,000
- Police Dept. Basement Painting Project \$50,000
- Maintenance Admin. Window Replacement \$40,000
- Maintenance Admin. Bldg. Parking Lot Slurry Seal Phase 1 \$40,000
- Fire Station #4 Carpet Replacement \$25,000

Total Cost for Fund 1404 in FY19: \$1,800,000



Information Technology

CIP - Sustainability and Innovation Update – Fiscal Year 2019

Steve Davidek

IT Manager

IT Infrastructure & Sustainability Projects



- ► Funding Sources Fund 1404
 - Per Financial Policy Annual General Fund
 Transfer & contributions from other user funds
- Project Identification
 - Hardware replacement Plan (on next slide)
 - ▶ Input from all departments and divisions
- ► Total Cost of IT Projects FY19
 - ► Hardware \$462,660
 - ▶ Major Systems \$410,000

Hardware Replacement Plan


Created as part of IT "WIG" in 2013

- Standard PC every 4 years
- ► Thin Clients for Virtual PC Users every 6 years
- Engineering PC every 3 years
- Monitors every 6 years
- Notebooks every 3 years
- ► Tablets every 2 to 3 years
- Printers every 6 to 7 years
- Servers every 3 years
- Private Storage Cloud 3 + years for drives, System 7 to 10 years
- ▶ Network Equipment 5 years



Hardware & IT Infrastructure

- Proposed IT CIP Budget FY19 \$525,000
- Refresh 1/4 of our 300 PC's and Notebooks
- ► Refresh 1/3 of Police MDC's
- ► Refresh 1/4 of our 75 Printers
- Upgrade 4 Fiber Network Switches
- Replace One of Three bladeChassis & 15 Blade Servers



FY19

IT Major Systems















proofpoint











- IT CIP Major Systems Unfunded Budget FY18 = \$600,000
- ▶ IT CIP Major Systems Proposed Budget FY19 = \$410,000

Proposed Major Systems Projects FY19

- Continue Traffic Management Systems Technology Refresh
- Upgrades to Financial Systems Time Keeping
- Upgrades to Employee Intranet Portal/SharePoint
- Accela updates (Licensing, Permits, Sewer Billing, Inspections)
- Additional enhancements to City Website
- Fiber Optic Replacement between Major City Buildings
- Upgrade and add additional features to City data backup system
- Add Wi-Fi at Fire HQ and Recreation Admin Office and gym



Recreation Systems



- Major update funded for FY18
- RFI was sent out and Recreation & IT are in the process of narrowing down proposals
- Any new system will require faster connection to Internet as they will be cloud based

Microsoft




- Office 365
 - All city email is hosted in the "cloud"
 - All full time city employees have ability to use Office Products on up to 5 devices (PC, Tablets, Smartphones)
- Windows Desktop
 - Moving to Windows 10 as new PC's purchased or as needed for newer programs over the next couple of years
- New Contract with Microsoft will be required during Fiscal 19
 - IT is working with Microsoft and the State to get better pricing

Interesting fact:

What does it cost to have Windows and Office 365 for City employee?

- Microsoft Office 365
 - ▶ 17.00 a month for up to 5 devices per user
- Network Access License
 - ▶ 3.39 a month per user
- Microsoft Management Suite
 - ▶ 19.80 a month per user
- Virtual Desktop License for 150 Users
 - ▶ 7.54 a month
- Microsoft Windows 10 (as we upgrade)
 - ▶ 6.25 a month per desktop
- ▶ This does NOT include annual licensing for Server Software





Questions?

THANK YOU FOR YOUR CONTINUED SUPPORT

Parks Projects (Fund 1402)

Funding Source: Franchise Fees & GERP Rental/Lease Fees

Total Cost of Parks Projects in FY 19: \$1,330,000



Projects/Capital Expenditures:

Primary Fund

- Alf Sorensen Lobby/Pre-School/Shower HVAC Modifications \$390,000
- Marina Wall Rehab South \$165,000
- Bike Path Rehabilitation \$100,000

Golden Eagle Regional Park Fund

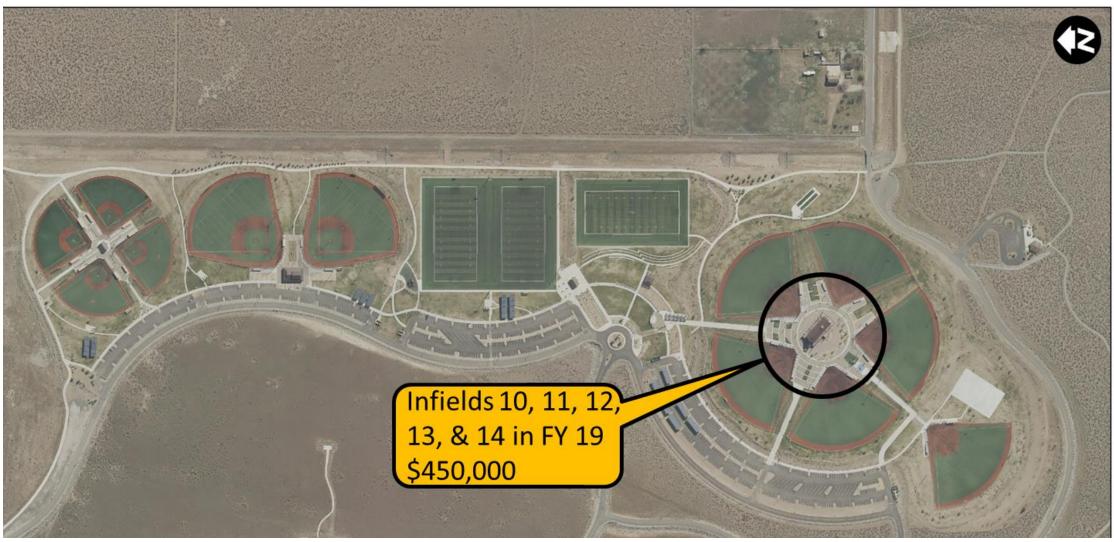
- Revised Initial Asset Management
 - Strategic planning
 - Aggressive maintenance
 - Safe and aesthetically pleasing fields
- Synthetic Turf Replacement Field 10, 11, 12, 13 & 14 \$450,000
- Annual Turf Maintenance Contract \$80,000

Parks Projects (Fund 1402)

Funding Source: Franchise Fees & GERP Rental/Lease Fees

Total Cost of Parks Projects in FY 19: \$1,330,000





Parks Projects

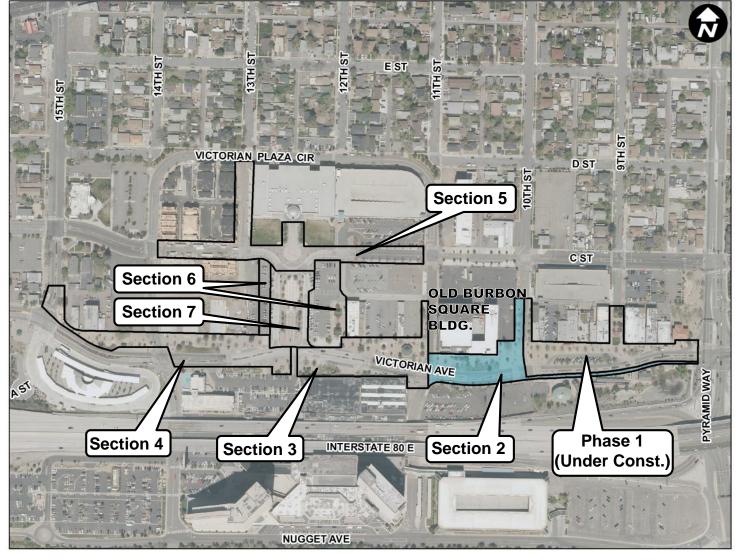
(Fund 1406, 1407, 1408) Funding Source: Per NRS 278 – Residential Construction Tax Truth Drive Park -\$700,000 Park District 3 Burgess Park Park Restroom Replac. District 1 \$350,000 Alf Sorensen Play NING CARRANIBL VD Structure Replac. \$100,000 Park PRATER-WAY District 2 -EINTERSTATE-80 Shelly Park Rest. Addition \$350,000

Victorian Square Room Tax

(Fund 1415)

Section 2 Estimated Cost - \$800,000





Victorian Square Room Tax

(Fund 1415)





Victorian Square Room Tax

(Fund 1415)

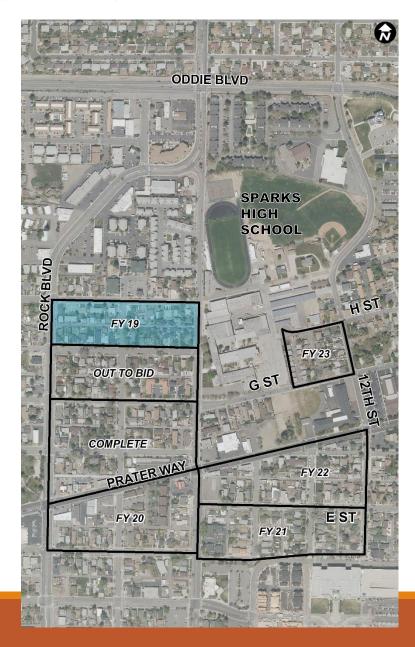
Section 2 Estimated Cost - \$800,000





Community Development Block Grant (CDBG)

(Fund 1203) – Low to Moderate Income ≥ 51%







Utility Projects

(Fund 1600's)

Funding Source: Sewer/Storm user fees, Connection fees, & River Flood



Projects/Capital Expenditures:

Sewer:

- Truckee Meadows Water Reclamation Facility (TMWRF) Projects \$3,833,414 (City of Sparks Share)
- Stanford Way Upsize and Replacement Sanitary Sewer Project \$977,345

Storm Drain:

- East Prater Way Storm Drain Project Construction \$2,305,000
- Rockwood Drive and Glen Meadow Drive SD Improvements Design \$200,000
- Annual Curb, Gutter, and Sidewalk Projects \$650,000

Effluent:

Reuse Pump Station Construction - \$500,000

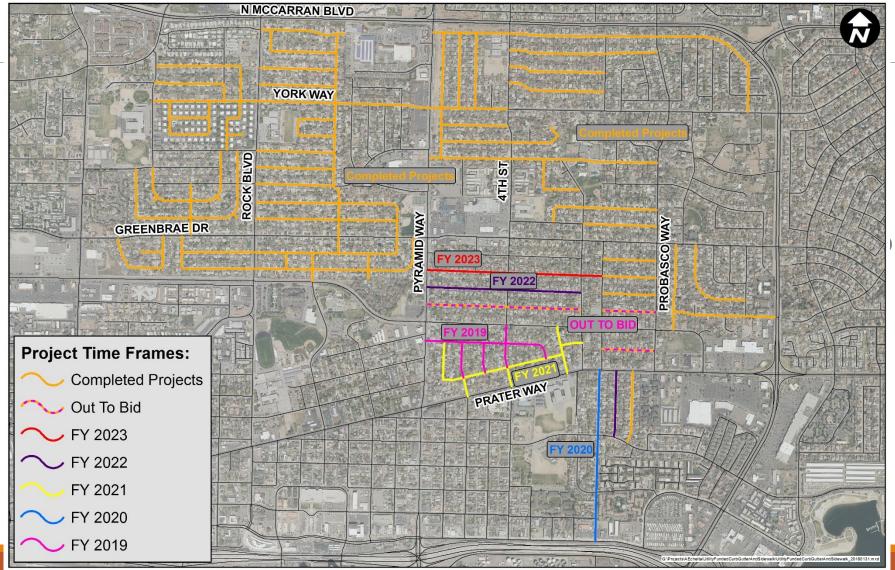
Total Cost of Utility Projects in FY19: \$9,765,152

Utility Projects

(Fund 1600's)

Funding Source: Sewer/Storm user fees, Connection fees, & River Flood





Motor Vehicle Fund

(Fund 1702)



Funding Sources:

All Departments & Funds Pay Cost Recovery on Vehicles/Equipment

Project Identification: • Fleet Committee

Total Capital Expenditures FY19:

- Vehicle/Equipment Replacement Plan \$678,500
 - Police Patrol Vehicles \$100,000
 - Police Detective Vehicles \$40,000
 - Fire Department Staff Vehicle \$35,000
 - Public Works Vehicles and Equipment \$503,500
- Fire Apparatus Replacement \$600,000
 - One Pumper is Currently on Order.
 - Begin Purchase of One New Aerial Apparatus in FY19
- Fire Capital Equipment Replacement Plan \$84,800
 - Includes Firefighting And EMS Equipment on Fire Apparatus.

Building and Safety Enterprise Fund (Fund 2201)



Funding Source:

Development Services Enterprise Fund

Project Identification:

- City Hall Space Needs Study
- Projects that will allow for improved facility space and help the building and safety division operate more efficiently

Projects for FY19:

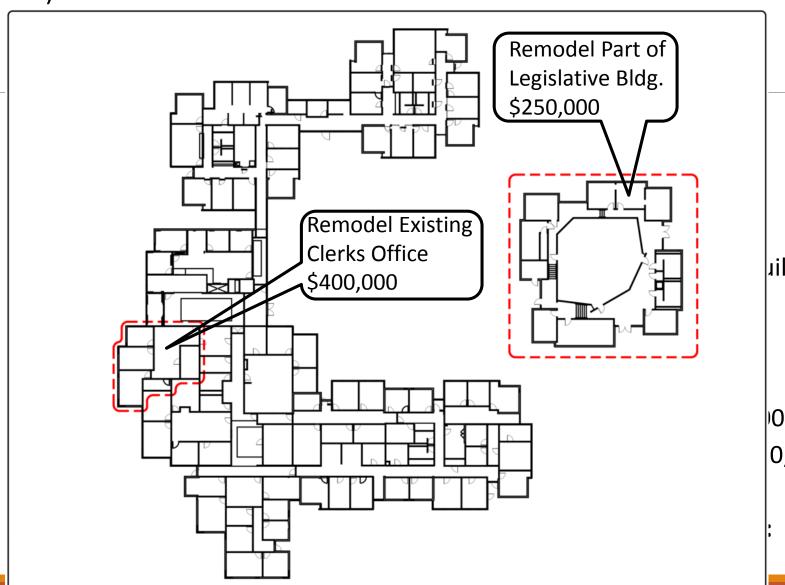
- Remodel Existing Clerk's Office to Accommodate Bldg. Dept. \$400,000
- Remodel Legislative Building to Accommodate Clerk's Office \$250,000

Total Cost of Building and Safety Enterprise Fund Projects in FY 19: \$650,000

Building and Safety Enterprise Fund

(Fund 2201)





lilding and

0,000

0,000

\$650,000



Questions?